

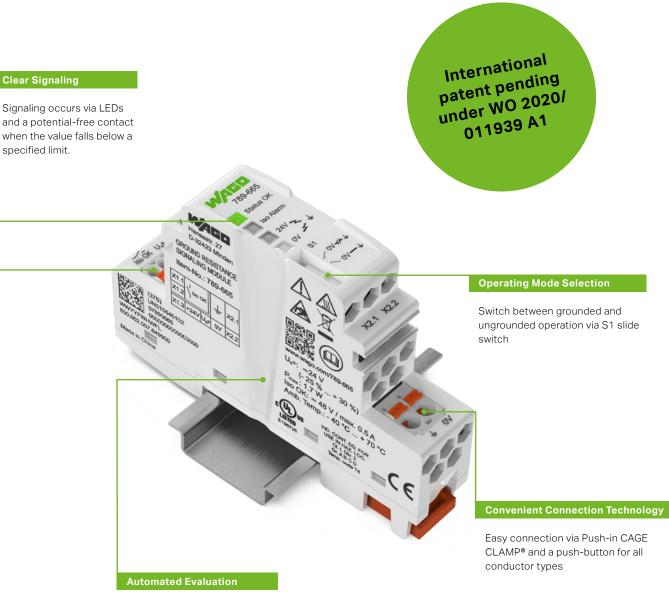
# WAGO Ground Resistance Signaling Module

Preventive Maintenance in Control Circuits



# WAGO Ground Resistance Signaling Module (789-665)

Features



Check the insulation resistance between the +24 V/0 V terminals and ground in the grounded control circuits (every 10 seconds) and ungrounded control circuits (every second)

2

# The IEC 60204-1 standard states:

Measures must be taken to reduce the probability of malfunctions due to insulation faults/ground faults in a control circuit. This includes initiating potentially dangerous movements unintentionally or preventing the machine from stopping purposely.


### OUR ANSWER: WAGO'S Innovative Ground Resistance Signaling Module with Iso OK Contact

### There are two variants for grounding the 0 V to meet these IEC requirements:



#### Single Wire

• Fuse is blown immediately and system standstill is instant if a much too low insulation resistance (ground fault) is detected – without warning



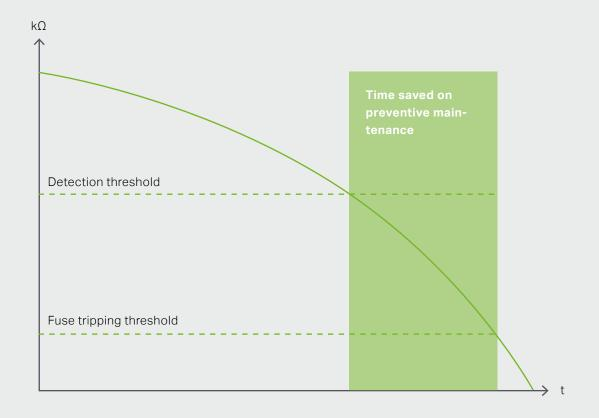
#### Mechanical Ground Conductor Disconnect Terminal Block

- Builds on the single wire's basic function by adding the ability to detect a developing ground fault through regular use of the knife disconnect and evaluation via LEDs
- After checking, immediately close the knife disconnect or else there will be no fuse protection
- Typical maintenance interval of up to 3 months

#### WAGO's newest model:



- Same as the mechanical ground conductor disconnect terminal block, but also features fully automatic measurement of the insulation resistance and early signaling of incipient ground faults via LEDs and potential-free contact
- Maintenance interval shortened to a max. of 10 seconds
- No risk due to incorrect usage



## **Requirements and Solutions**

### Why does the standard require taking measures against ground faults?

Ground faults in control circuits can cause the following problems:

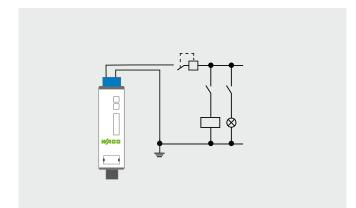
- Unintentionally starting dangerous movements or preventing the emergency shutdown of machinery (safety risk)
- Distortion of analog signals (no correct process flow)

### Why is the early detection of approaching ground faults useful?

- Avoiding immediate system shutdown (loss of production)
- Preventive maintenance, in the form of early detection, allows for maximum repair time

#### Advantages of the ground resistance signaling module over the mechanical ground conductor disconnect terminal block:

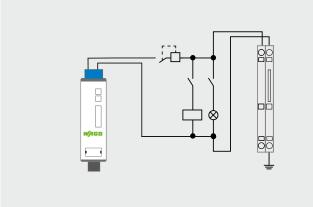
- Replacement of the manual test for incipient ground faults
- Reduction of the inspection interval from approx. 3 months to 10 seconds
- Potential-free contact allows immediate signaling to a PLC



#### Single Wire

- Immediate triggering of the fuse in case of a ground fault
- Immediate system shutdown
- No pre-warning

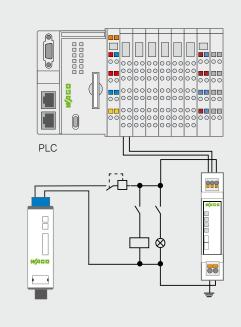




#### Ground conductor disconnect terminal block – manual insulation resistance test

- Immediate triggering of the fuse in case of a ground fault
- Immediate system shutdown
- Detection of potential ground faults through manual routine maintenance





#### Ground resistance signaling module – automatic insulation resistance test

The ground resistance signaling module offers the industry's best cost-benefit ratio and is easy to use. The existing ground conductor disconnect terminal block can easily be replaced. Only two additional wires have to be connected to the PLC to make the potential-free contact ready for evaluation.





Ground fault +24 V



Ground fault 0 V



# **Important Note!**

#### Application in Grounded Control Circuits per IEC 60204-1

The ground resistance signaling module detects any ground to 0 V or +24 V resistive connections below the signaling threshold. However, these can also be internal connections in control and drive technology devices, which some manufacturers have set up for interference suppression. For operation in ungrounded networks, the manufacturers point out these bridges and recommend removing them. Whether removal is also permissible during operation in grounded control circuits to enable using the ground resistance signaling module must be checked with

the manufacturer in each individual case! Load circuits must not be grounded according to IEC 60204-1.

Suppose these internal 0 V to ground connections cannot be removed and the insulation resistance between 0 V and ground is below the signaling threshold. In that case, the 789-665 Module will always indicate a ground fault and will not be effective!

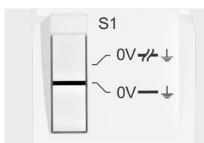
# IMD versus Ground Resistance Signaling Module

#### In Ungrounded Control Circuits

Isolation monitoring devices (IMD) comply with IEC 61557-8 and are required in some areas to permanently monitor the insulation in ungrounded systems. The ground resistance signaling module does not meet all DIN EN 61557-8 requirements. While it cannot replace IMDs for insulation monitoring in ungrounded systems, it can be used to support IMDs in locating ground faults.

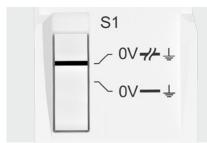
### When using our ground resistance signaling module, note the following conditions:

- Ground fault must be asymmetrical
- Control circuit supply must be switched on
- Ground fault resistance must be less than 5  $k\Omega$  at a 24 V nominal voltage
- Iso OK contact must not be used to trigger safety devices



#### Switch position S1 for grounded control circuits:

Measurement between 24 V or 0 V and by disconnecting the connection between 0 V and ground potential – every 10 s for 0.5 s



#### Switch position S1 for ungrounded control circuits:

Measurement between 24 V or 0 V and ground potential – every second for 0.5 s  $\,$ 



#### WAGO Kontakttechnik GmbH & Co. KG

Postfach 2880 · D-32385 Minden Hansastraße 27 · D-32423 Minden info@wago.com www.wago.com Headquarters Sales Orders Fax: +49 (0)571/887 - 0 +49 (0)571/887 - 44 222 +49 (0)571/887 - 44 333 +49 (0)571/887 - 844 169

WAGO is a registered trademark of WAGO Verwaltungsgesellschaft mbH.

"Copyright – WAGO Kontakttechnik GmbH & Co. KG – All rights reserved. The content and structure of the WAGO websites, catalogs, videos and other WAGO media are subject to copyright. Distribution or modification of the contents of these pages and videos is prohibited. Furthermore, the content may neither be copied nor made available to third parties for commercial purposes. Also subject to copyright are the images and videos that were made available to WAGO Kontakttechnik GmbH & Co. KG by third parties."